

Volume: 04, Issue: 02 (March-April, 2018)

Annual Fuel Demand Forecasting for International Aircraft by Fuzzy Logic

T.Anand¹, D.Boopathi², S.Manikandan³, B.K.Ranjith⁴ and S.Shyamkarthick⁵

^{1.} Assistant professor Department of Aeronautical Engineering, ^{2,3,4,5}.UG scholar department of aeronautical engineering, Adhiyamaan College of engineering, Hosur (TN) aeroanand1988@gmail.com samshiyan525@gmail.com

Abstract:- Reckoning is the estimate of future events and conditions and is a key segment in advantage affiliations, especially banks, for organization essential administration. *In setting up a projection of an association's future salaries* and costs, a business gauge should first be prepared. While expenses can be controlled by organization on a well ordered start, bargains happen exactly when outside gettogethers settle on a proactive purchase decision. Organization, by devising a compelling promoting method, impacts the buying selections of its customers however can't impact the customers to buy. In this manner, organization ought to by some methods foresee or figure what number of units will be sold and at what cost and in the midst of what eras. Fuel is an important cost for air transporters. A customary bearer consumes 10% of its working spending anticipate the purchase of stream fuel, which even outperforms its utilizations on plane acquisitions. Thus, it is fundamental that fuel usage be regulated as wisely as could be normal in light of the current situation. . This examination explores the ability of the neurofuzzy enrolling perspective to demonstrate the yearly fuel ask for deciding for overall carrier in India. The neurofuzzy handling strategy is a mix of a cushy figuring approach and a recreated neural framework method. Parameter upgrade in the model was performed by a mix of back spread and smallest squares screw up methodologies. Performance of the neurofuzzy show was thoroughly evaluated with that of free cushy and neural framework models made for a comparable bowl. Fuzzy based estimated yearly request is additionally registered by time arrangement investigation determining. Mistake and supreme deviations anticipated and following sign is assessed for the same.

Keywords: 1. Forecasting 2. Neurofuzzy 3. Annual Demand 4. Back propagation 5. Time series analysis.

Introduction

Air transporters spend immense totals of money on fuel to work their fleets of carrier. This genuine cost zone must be supervised as deliberately as could be normal considering the present situation. Expansive research is being coordinated by a huge gathering of affiliations, including government, industry, and the insightful group, yet the investigation is essentially restricted to building related domains. Little exists in the written work on tries to examine, on a standard introduce, the fuel viability of operational air carrier aircraft to choose whether redesigns are possible. Estimation of plane fuel expect a fundamental part in choosing the impact of air development exercises and furthermore in assessing the benefits of adequacy overhauling strategies, and has been a direct critical toward the investigation aggregate for a long

time. Taxi-out fuel use is frequently chosen using the fuel devour records showed in the International Civil Aviation Organization (ICAO) engine surges databank. The ICAO fuel devour records give fuel expend rates to only four engine control settings (contrasting with 7% or taxi/sit without moving, 30% or approach, 85% or move out, and 100% or take-off), and rely upon checks gave by engine makers. Recently dispersed investigations, have exhibited that the ICAO evaluations can be extremely one of a kind in connection to the honest to goodness fuel devour, while thinking about the take-off flight arrange in the terminal district. The terminal zone fuel expend considered in these examinations consolidates the fuel ate up in the midst of taxi-out and furthermore the fundamental bit of the climb. Strikingly, in order to check the benefits of surface development organization strategies, it is essential to have correct assessments of yearly enthusiasm for fuel. Since fuel is the basic factor to be considered in the present time frame, the deciding for fuel ask for is vital. On the other hand, a botch for the demand must be figured, in light of the way that countless evaluating prompts disillusionment. To the best of our insight, this paper is the primary endeavour to create models of anticipating the future yearly request.

Fuzzy Logic

Budgetary improvement is the most fundamental record among the macroeconomic components. This variable has been considered as a functional rundown of government, and its extending rate shows the welfare condition of the overall population. Fleecy justification gives a practicable technique to fathom and physically affect the mapping carry individually. At the point when all is said in done, Fuzzy method of reasoning uses essential measures to portray the game plan of interest, rather than interpretive conditions, making it easy to execute. Obviously measuring practices accept a basic part in our step by step life. We usually assess various things stressed over our regular day to day existence, for instance, the economy, securities trade, masses improvement, atmosphere, et cetera checking with 100% accuracy may be incomprehensible. yet we can do our best to decrease deciding goofs. To deal with assessing issues, various authorities have proposed an extensive variety of systems or models (Cheng, 2004). Feathery structures have supplanted normal progressions in some consistent applications and building systems in the earlier decade (Cheng, 2004). Fuzzy method of reasoning can express the ambiguity of human thinking and make an understanding of ace learning into process capable numerical data. A Fuzzy system contains a course of action of Fuzzy if- by then guidelines. Expectedly, the decision of Fuzzy if- by then controls routinely relies upon a critical

Volume: 04, Issue: 02 (March-April, 2018)

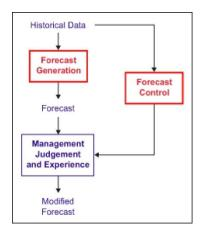
measure of heuristic recognition to express the learning of suitable procedures. Obviously, it is troublesome for human authorities to take a gander at all the input- yield data from a brain boggling system to find suitable principles for the Fuzzy structure. To adjust to this inconvenience, a couple of approaches to manage creating Fuzzy if- by then standards from numerical data have been proposed (Cheng, 2004). A FIS (Fuzzy inferring Systems) contains three standard parts, the; Fuzzification compose, the run base and the defuzzification organize. The fuzzification sort out issued to change the implied new estimations of the data factors into Fuzzy enrolment regards. By then, these enrolment regards are set up inside the run base, using prohibitive "if-then" clarifications. The vields of the fundamentals are summed and defuzzified into a crisp basic yield regard. The effects of assortments in the parameters of a FIS can be instantly appreciated and this energizes alteration of the model. In Fuzzy-reason executed structure, six wellsprings of information and one yield are used on the base on Principles or rules, of triangular with numerical conditions. That honest to goodness amounts of variables is changed over to Fuzzy regards. Furthermore, after that these Fuzzy regards have been implanted to the major strategy ("accepting by then" principles), and subsequently rely upon phonetic regards levels: low, focus, high and are looked into by enrolment limits.

Neuro-Fuzzy-Fuzzy neural network

Counterfeit neural system (ANN) radiate an impression of being particularly sensible to guess the advancement of time game plan, as they can learn extraordinarily nonlinear models, hold effective learning figuring's, handle disorderly data, and use commitments of different sorts (Armano et al., 2005). ANNs have been planned to copy the properties of the common neurons in the human personality and tangible framework (Zurada, 1992). An ANN makes a model of neurons and the relationship among them, and trains it to relate yield neurons with input neurons. The framework learns by adjusting the interconnections (called weights) between layers. Right when the framework is acceptably set it up, can create appropriate yield for a plan of data. One of the huge properties of neural frameworks is that of hypothesis where by an arranged neural framework wind up prepared to give a privilege planning as yield data for a game plan of officially unnoticeable data. Back Propagation (BP) is a champion among the most commended getting ready estimations for multilayer perceptions (Abraham and Baikunth, 2001; Kasabov, 1998). FNNs are a class of creamer sharp estimations that organize Fuzzy method of reasoning with ANNs. A Fuzzy neural System is portrayed as a blend of ANN and Fuzzy determination structure (FIS) with the end goal that neural framework learning estimations are used to choose the parameters of FIS. [13]. An significantly more fundamental point is that the structure should constantly be interpretable to the extent Fuzzy if-then rules, since it relies upon the Fuzzy system reflecting dark learning (Sadeghi, 2008). A neural framework - Fuzzy includes which of five levels, are as take after (Abrahim and Baikunth, 2001): 1) Input Layer, 2) Fuzzification Layer, 3) Rule Base Layer, 4) Fuzzy Outputs, 5) yield Layer. In arranging neural frameworks – Fuzzy model, multi-layer support forward neural framework (MFNN) with learning count, the spread misstep and Fuzzy deduction structure "Sugeno" input work "refinement between of Sigmoid limits" and the yield work straight has been used as a piece of this system, on the other hand for to non-Fuzzy similarly moving ordinary limit has been used too. Through continuing with changes number of layers and number of hid neurons layer, and legitimate neural framework topology, were evaluated.

Forecasting Technique

Determining item request is basic to any supplier, producer, or retailer. Guesses of future demand will choose the sums that should be purchased, made, and conveyed Demand checks are vital since the fundamental exercises process, moving from the suppliers' unrefined materials to finished stock in the customers' hands, requires some venture. Most plane can't simply sit tight for demand to create and after that react to it. Or maybe, they should speculate and anticipate future demand with the objective that they can react in a split second to customer organizes as they happen [21. Toward the day's end, most creators "make to stock" rather than "make to organize" – they plan and after that pass on inventories of finished items into field zones. In this way, once a customer organize shows up, it can be fulfilled in a flash - since most customers are not willing to hold up the time it would take to truly process their demand all through the store system and make the thing in perspective of their demand. An ask for cycle could take weeks or months to return to part suppliers and sub-building specialists, through create of the thing, and through to the conceivable shipment of the demand to the customer.



Flying machine that offer speedy movement to their customers will have a tendency to constrain all opponents in the market to keep finished stock inventories in order to give brisk demand process terms. Consequently, in every way that really matters every affiliation included necessities to make or if nothing else mastermind parts in perspective of a gauge of future demand. The ability to

unequivocally assess ask for furthermore deals with the firm opportunities to control costs through leveling its creation sums, supporting its transportation, and generally preparing for capable collaborations errands. In general practice, correct demand checks incite viable errands and a lot of customer advantage, while mistaken guesses will provoke inefficient, high cost exercises and furthermore poor levels of customer advantage. In numerous supply chains, the most imperative move we can make to enhance the productivity and adequacy of the coordinations procedure is to enhance the nature of the request figures. The schematic pictorial view is appeared in fig. 1.

Data Collection:

Data were been collected from International Civil Aviation Organization (ICAO). For one year with the period of 1 to 12 month of 2017 the demand for aircraft is shown in table.1.

Table.1. Annual Fuel Demand

Period	Month	Demand(Gallons)	
1	Jan	121772	
2	Feb	996534	
3	Mar	452202	
4	Apr	250898	
5	May	79323	
6	Jun	85768	
7	Jul	27850	
8	Aug	490847	
9	Sep	270853	
10	Oct	450712	
11	Nov	250700	
12	Dec	210855	

Fuzzy Based Forecasting

The fundamental thoughts that include the neural framework approach or fluffy hypothesis, for instance, weights, learning estimation, fluffy set, enrolment works, the zone assignments, and fluffy if-then construing rules are not copied in the body of this paper as that have been introduced in different hydrological papers and course books [Haykin, 1994; Hundecha et al., 2001; Xiong et al., 2001]. In any case, as the joining of the two frameworks is a for the most part new thought, brief purposes of enthusiasm of the procedure are shown in the going with regions.

Neurofuzzy exhibiting implies the technique for applying distinctive learning methodologies made in the neural framework keeping in touch with cushioned showing or a feathery construing system (FIS). The fundamental structure of a FIS (Figure 1) involves three ascertained segments: An oversee base, which contains a decision of cushioned principles; a database which portrays the support work (MF) used as a piece of the soft rules; and a reasoning framework, which plays out the derivation strategy upon the precepts and an offered condition to decide a sensible yield conclusion. A FIS executes a

nonlinear mapping from its data space to a yield space. A FIS can utilize human inclination by securing its crucial fragments in a run base and database, and perform cushioned reasoning to find the general yield regard. The surmising of if-then rules and relating enrolment limits depends vivaciously on the from the prior data about the structure under idea. [28]However there is no consider strategy to change contribution of data of human masters to the data develop of a FIS.

Volume: 04. Issue: 02 (March-April, 2018)

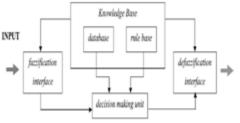


Fig.2. Schematic view of fuzzy logic

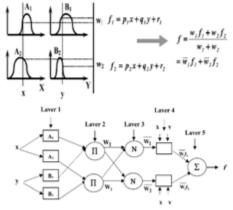


Fig.3. Schematic of fuzzy and neurofuzzy paradigm: (a) Fuzzy inference system and (b) equivalent Neurofuzzy architecture.

In light of the other hand, ANN learning parts don't rely upon human aptitude. In light of the outstandingly parallel structure of an ANN it is hard to isolate composed gaining from either the weights or the plan of the ANN. The weights of the ANN address the coefficients of the hyper plane that portion the data space into two territories with different yield regards. If one can envision the hyper plane structure from the planning data then the resulting learning strategies in an ANN can be diminished. In reality, from the prior data is by and large gained from the human pros and it is most fitting to express the learning as a game plan of fleecy if then standards. The general schematic viewpoint of cushioned basis is showed up in fig.2.

Results

The yearly request is estimated utilizing fluffy rationale. Back engendering calculation is utilized to locate the future request and the ascertained future request is additionally dissected utilizing time arrangement investigation. Mean square mistake and Absolute deviation are additionally found. In the long run following sign is found and it appeared in table.2.



Estimation of tracking signal University Press, 1999.

(Demand for the period of 2018)

Period	Month	Demand G*	FDF* G*	Tracking Signal	
1	Jan	121772	150443	-1	
2	Feb	996534	476678	1.8	
3	Mar	452202	137202	5.5	
4	Apr	250898	188279	5.3	
5	May	79323	40827	-5	
6	Jun	85768	283282	-4	
7	Jul	27850	246790	-12	
8	Aug	490847	329631	10	
9	Sep	270853	321014	-8	
10	Oct	450712	309126	-6.4	
11	Nov	250700	351854	1.05	
G = Gallons, FDF= Future Demand by Fuzzy					

Conclusion

The paper addresses the problem of forecasting the fuel demand for aircraft. The objective of the paper was twofold one was to exhibit the capability of the neurofuzzy registering determining in displaying the flying machine fuel process and second was to assess the relative benefits and bad marks of this gauging with reference to officially famous time arrangement examination demonstrating approaches. The investigation proposes that the Neurofuzzy demonstrate can catch the linearity in the gauging procedure superior to the next estimating system, and can contrast the anticipated technique and time arrangement examination ahead of time. Avery close fit was gotten amongst figured and seen in time arrangement examination anticipating models, yet just the Neurofuzzy display tends to safeguard this execution at great gauging with less blunder. A near investigation of expectation precision of these models in various scopes of yearly request demonstrates that the Neurofuzzy is superior to the Time arrangement Analysis. The short PC time required for a solitary estimate (a small amount of a moment when utilizing an ordinary Pentium processor) does not prompt any imperatives in the utilization of the strategy for ongoing yearly request anticipating. The results of the study are highly encouraging and suggest that an adaptive neurofuzzy approach is viable for developing short-term forecasts of annual fuel demands in aircrafts.

References

- [1]. Collins, B., "Estimation of Aircraft Fuel Consumption," Journal of Aircraft, Vol. 19, No. 11, Nov. 1982.
- [2]. International Civil Aviation Organization, International Standards and Recommended Practices, Annex 16, Environ- mental Protection: Aircraft Engine Emissions, Vol. 2, Montreal, 3rd ed., 2008.
- [3]. Intergovernmental Panel on Climate Change (IPCC), Aviation and the Global Atmosphere, Cambridge

- [4]. Senzig, D., Fleming, G., and Iovinelli, R., \Modeling of Terminal-Area Airplane Fuel Consumption," Journal of Aircraft, Vol. 46 No. 4, 2009.
- [5]. Patterson, J., Noel, G., Senzig, D., Roof, C., and Fleming, Analysis of Departure and Arrival Process Using Real-Time Aircraft Data," Journal of Aircraft, Vol. 46 No. 4,
- [6]. Simaiakis, I. and Balakrishnan, H., Queuing Models of Airport Departure Processes for Emissions Reduction," AIAA Guidance, Navigation and Control Conference and Exhibit, 2009.
- [7]. Jung, Y., "Fuel Consumption and Emissions from Airport Taxi Operations," NASA Green Aviation Summit, 2010.
- [8]. Abraham Ajith, Nath Baikunth (2001). "A neuro-Fuzzy approach for modelling electricity demand in Victoria", Applied Soft Computing, 1:127-138.
- [9]. Armano G, Marchesi M, Murru A (2005). A hybrid genetic-neural architecture for stock indexes forecasting, Inform. Sci. 17: 3-33.
- [10]. Buckley JJ, Hayashi Y (1994). "Fuzzy neural networks: a survey", Fuzzy Sets and Systems, 66: 1-13
- [11]. Cheng Jian Lin (2004). Time series prediction using adaptive neuro-Fuzzy Networks, Inter. J. Sci., 35(5): 273-286.
- [12]. Darbellay GA, Slama M (2000). "Forecasting the shortterm demand for electricity: do neural networks stand a better chance", Inter. J. Forecasting, 16: 71-83.
- [13]. Amorocho, J., and A. Brandstetter (1971), A critique of current methods of hydrologic systems investigations, Eos Trans. AGU, 45, 307-321.
- [14].J. Fox, "Towards a reconciliation of fuzzy logic and standard logic," International Journal of Man-Mach. Stud., Vol. 15, 1981.
- [15].S. Haack, "Do we need fuzzy logic" International journal of Man-Mach. Stud., Vol. 11, 1979, pp.437-445.
- [16].T. Radecki, "An evaluation of the fuzzy set theory approach to information retrieval," in R.
- [17]. Trappl, N.V. Findler, and W. Horn, Progress in Cybernetics and System Research, Vol. 11: Proceedings of a Symposium Organized by the Austrian Society for Cybernetic Studies, Hemisphere Publ. Co., NY: 1982.
- [18].R. Kruse, J. Gebhardt, F. Klawon, "Foundations of Fuzzy Systems", Wiley, Chichester 1994
- [19].N. Christiani and J.S. Taylor. An Introduction to Support Vector Machines and Other Kernel-Based Learning Methods. Cambridge University Press, Cambridge, 2000.
- [20].T.W.S. Chow and C.T. Leung. Nonlinear Autoregressive Integrated Neural Network Model for Short-Term Load Forecasting. **IEE Proceedings** Generation, on Transmission and Distribution, 143:500-506, 1996.
- [21]. J. Dudhia and J.F. Bresch. A Global Version of the PSU-NCAR Mesoscale Model. Monthly Weather Review, 130:2989-3007, 2002.